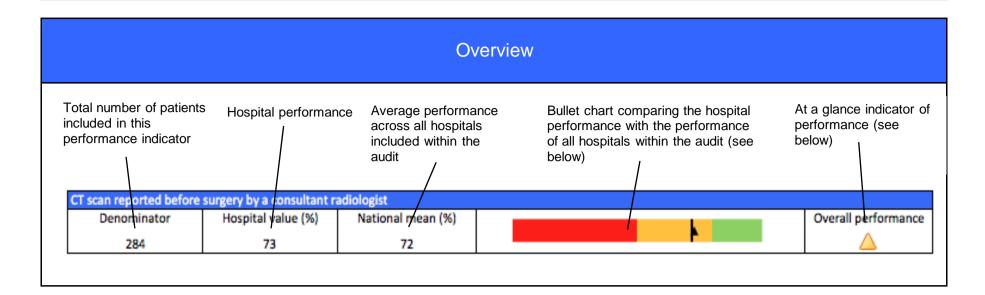
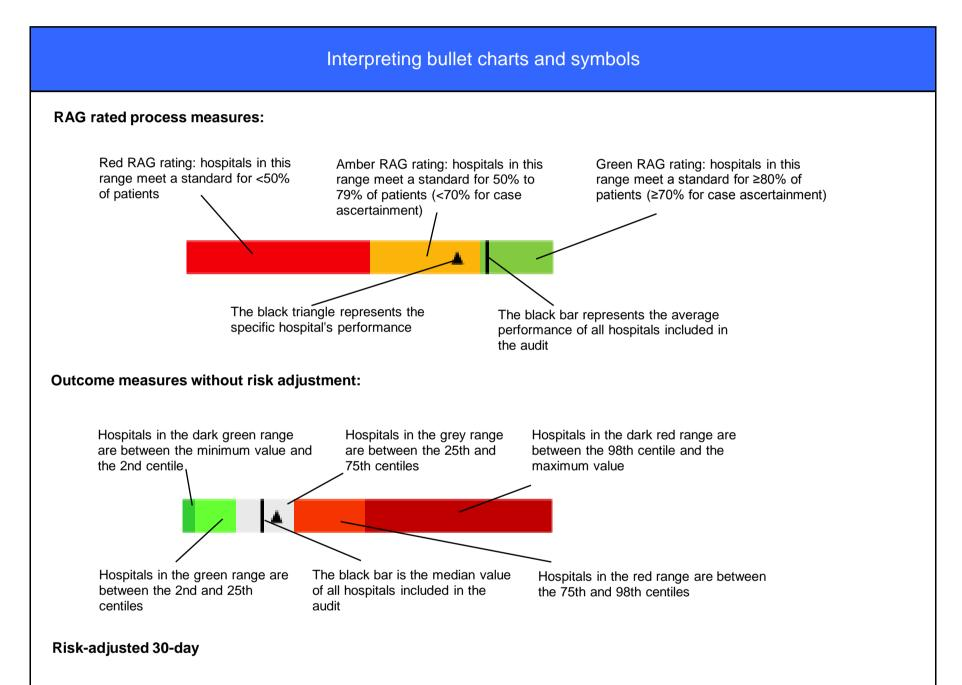
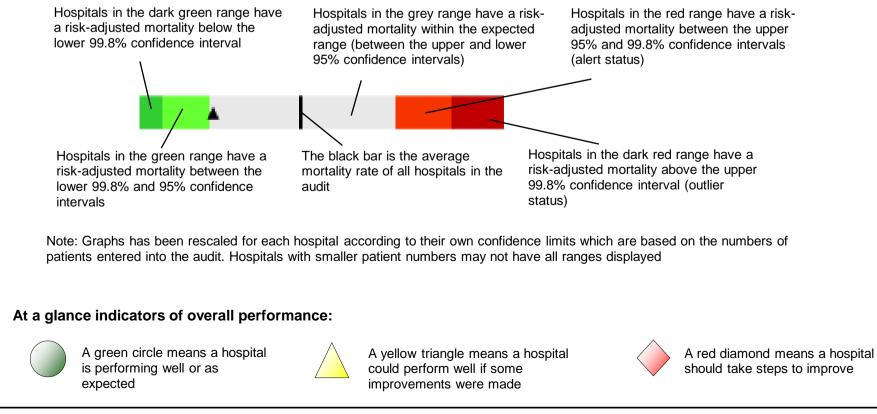
## **National Emergency Laparotomy Audit - Hospital Performance Indicators**







## Ysbyty Gwynedd Hospital

## 1 December 2014 - 30 November 2015

Number of patients for this hospital included in the Second Patient Report of the National Emergency Laparotomy Audit: 86

Case ascertainment (Overall performance labled as n/a may indicate unavailable data, or uncertainty over data accuracy)					
	Hospital value (%)	National mean (%)		Overall performance	
	n/a	70		n/a	

CT scan reported before surgery by a consultant radiologist						
Denominator	Hospital value (%)	National mean (%)		Overall performance		
n/a	58	72		$\bigtriangleup$		

Risk of death documented before surgery						
Denominator	Hospital value (%)	National mean (%)		Overall performance		
86	66	64		$\bigtriangleup$		

Arrival in theatre within a timescale appropriate for urgency						
Denominator	Hospital value (%)	National mean (%)		Overall performance		
86	73	82		$\bigtriangleup$		

Preoperative review by a consultant surgeon and anaesthetist when the risk of death ≥5%						
Denominator	Hospital value (%)	National mean (%)		Overall performance		
73	61	57		$\bigtriangleup$		

Consultant surgeon and anaesthetist present in theatre when the risk of death ≥5%					
Denominator	Hospital value (%)	National mean (%)		Overall performance	
64	78	74		$\bigtriangleup$	

Consultant surgeon pres	Consultant surgeon present in theatre when the risk of death ≥5%						
Denominator	Hospital value (%)	National mean (%)		Overall performance			
64	97	89					

Consultant anaesthetist present in theatre when the risk of death ≥5%						
Denominator	Hospital value (%)	National mean (%)		Overall performance		
64	78	82		$\triangle$		

Admitted to critical care following surgery when the risk of death >10%					
Denominator	Hospital value (%)	National mean (%)		Overall performance	
64	81	85	-		

Assessment by elderly medicine specialist in patients aged 70 years and over						
	Denominator	Hospital value (%)	National mean (%)		Overall performance	
	37	10	10		$\diamond$	

Proportion of patients having an unplanned return to theatre after emergency laparotomy (a low value is preferable)						
Denominator	Hospital value (%)	National median (%)		Overall performance		
51	9.3	8.7		n/a		

Proportion of patients with unplanned critical care admission from the ward within 7 days of surgery (a low value is preferable)						
	Denominator	Hospital value (%)	National median (%)		Overall performance	
	86	6.2	3.3		n/a	

Median length of stay following surgery in patients surviving to hospital discharge (days)						
Number of patients	Hospital value (days)	National median (days)		Overall performance		
86	14.2	11.0		n/a		

Risk-adjusted mortality	isk-adjusted mortality within 30 days of surgery for Year 1 and 2 (a low value is preferable)					
	Hospital value (%)	National mean (%)		Overall performance		
	10.5	11.4				