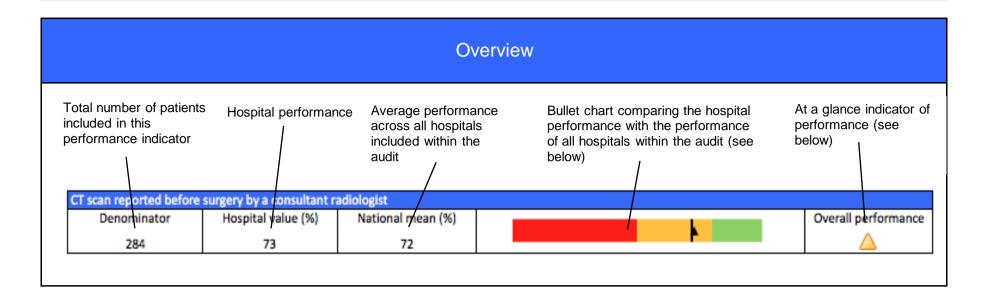
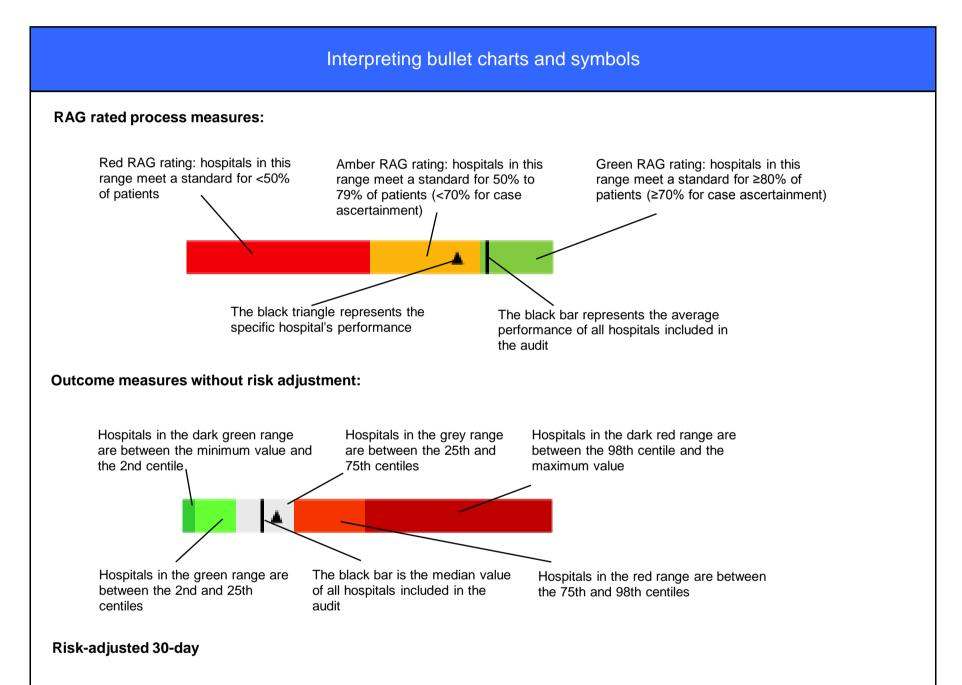
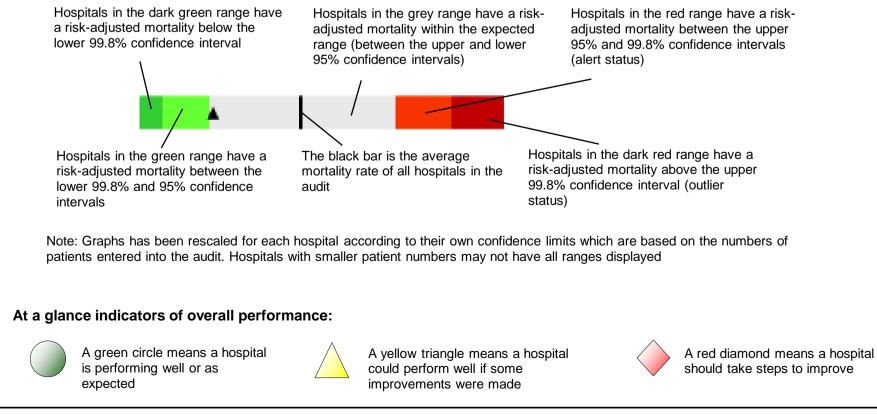
National Emergency Laparotomy Audit - Hospital Performance Indicators







Wythenshawe Hospital 1 December 2014 - 30 November 2015 Number of patients for this hospital included in the Second Patient Report of the National Emergency Laparotomy Audit: 128

Case ascertainment (Overall performance labled as n/a may indicate unavailable data, or uncertainty over data accuracy)						
	Hospital value (%)	National mean (%)		Overall performance		
	97	70				

CT scan reported before surgery by a consultant radiologist							
Denominator	Hospital value (%)	National mean (%)		Overall performance			
128	74	72		\bigtriangleup			

Risk of death documented before surgery							
Denominator	Hospital value (%)	National mean (%)		Overall performance			
128	77	64		\bigtriangleup			

Arrival in theatre within a timescale appropriate for urgency						
Denominator	Hospital value (%)	National mean (%)		Overall performance		
128	81	82				

Preoperative review by a consultant surgeon and anaesthetist when the risk of death ≥5%							
Denominator	Hospital value (%)	National mean (%)		Overall performance			
96	75	57		\bigtriangleup			

Consultant surgeon and anaesthetist present in theatre when the risk of death ≥5%						
Denominator	Hospital value (%)	National mean (%)		Overall performance		
61	80	74				

Consultant surgeon present in theatre when the risk of death ≥5%						
Denominator	Hospital value (%)	National mean (%)		Overall performance		
61	93	89				

Consultant anaesthetist present in theatre when the risk of death ≥5%							
Denominator	Hospital value (%)	National mean (%)		Overall performance			
61	84	82					

Admitted to critical care following surgery when the risk of death >10%					
Denominator	Hospital value (%)	National mean (%)	Overall performance		
61	90	85			

Assessment by elderly medicine specialist in patients aged 70 years and over						
Denominator	Hospital value (%)	National mean (%)		Overall performance		
40	7	10		\diamond		

Proportion of patients having an unplanned return to theatre after emergency laparotomy (a low value is preferable)					
Denominator	Hospital value (%)	National median (%)		Overall performance	
43	0.8	8.7		n/a	

Proportion of patients with unplanned critical care admission from the ward within 7 days of surgery (a low value is preferable)						
Denominator	Hospital value (%)	National median (%)		Overall performance		
128	0.8	3.3		n/a		

Median length of stay following surgery in patients surviving to hospital discharge (days)					
Number of patients	Hospital value (days)	National median (days)		Overall performance	
128	8.6	11.0		n/a	

Risk-adjusted mortality within 30 days of surgery for Year 1 and 2 (a low value is preferable)						
	Hospital value (%)	National mean (%)			Overall performance	
	6.8	11.4				