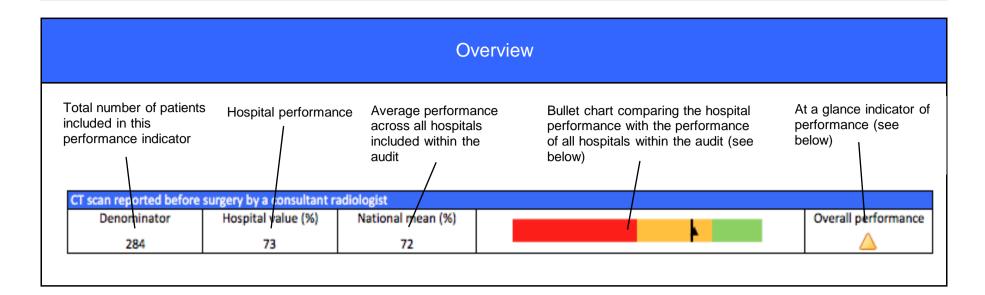
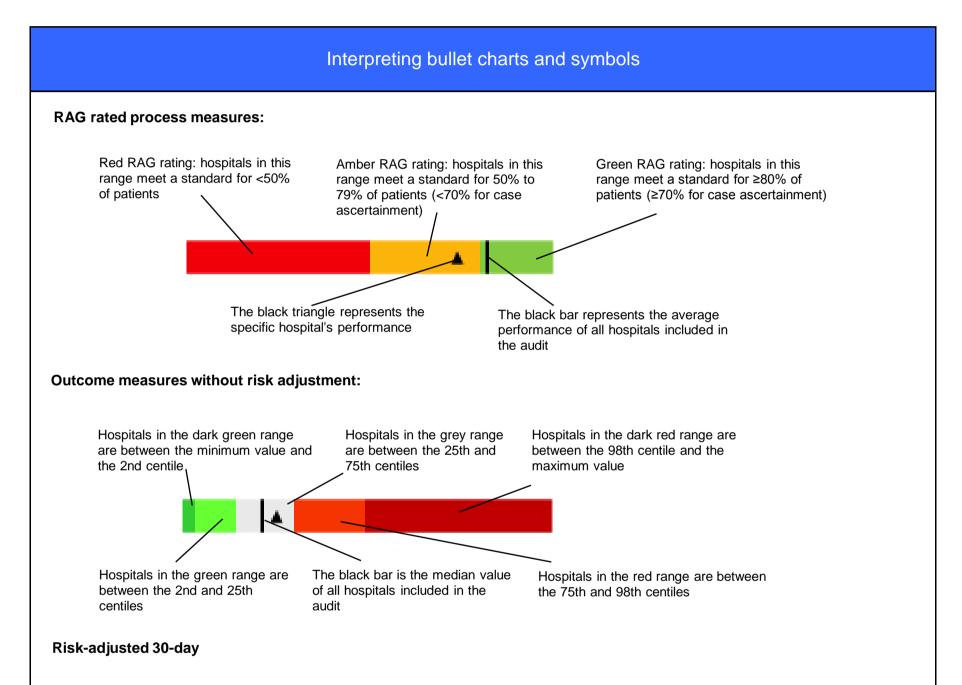
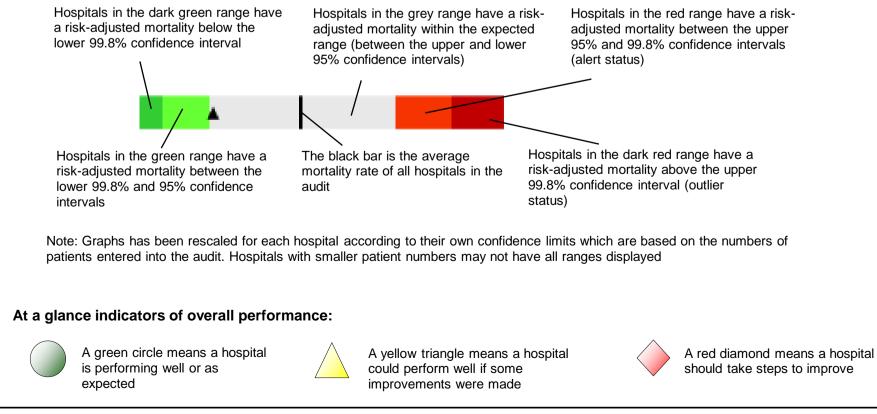
## **National Emergency Laparotomy Audit - Hospital Performance Indicators**







## Luton & Dunstable Hospital1 December 2014 - 30 November 2015

Number of patients for this hospital included in the Second Patient Report of the National Emergency Laparotomy Audit: 187

Case ascertainment (Overall performance labled as n/a may indicate unavailable data, or uncertainty over data accuracy)						
	Hospital value (%)	National mean (%)		Overall performance		
	100	70				

CT scan reported before surgery by a consultant radiologist						
Denominator	Hospital value (%)	National mean (%)		Overall performance		
187	75	72		$\bigtriangleup$		

Risk of death documented before surgery						
Denominator	Hospital value (%)	National mean (%)		Overall performance		
187	36	64		$\diamond$		

Arrival in theatre within a timescale appropriate for urgency					
Denominator	Hospital value (%)	National mean (%)		Overall performance	
187	84	82			

Preoperative review by a consultant surgeon and anaesthetist when the risk of death ≥5%						
Denominator	Hospital value (%)	National mean (%)		Overall performance		
109	39	57		$\diamond$		

Consultant surgeon and anaesthetist present in theatre when the risk of death ≥5%						
Denominator	Hospital value (%)	National mean (%)		Overall performance		
94	79	74		$\bigtriangleup$		

Consultant surgeo	Consultant surgeon present in theatre when the risk of death ≥5%						
Denominato	Hospital value (%)	National mean (%)		Overall performance			
94	93	89					

Consultant anaesthetist present in theatre when the risk of death ≥5%						
Denominator	Hospital value (%)	National mean (%)		Overall performance		
94	84	82				

Admitted to critical care	Admitted to critical care following surgery when the risk of death >10%					
Denominator	Hospital value (%)	National mean (%)		Overall performance		
94	91	85				

Assessment by elderly r	Assessment by elderly medicine specialist in patients aged 70 years and over					
Denominator	Hospital value (%)	National mean (%)		Overall performance		
55	11	10		$\diamond$		

Proportion of patients having an unplanned return to theatre after emergency laparotomy (a low value is preferable)						
Denominator	Hospital value (%)	National median (%)		Overall performance		
64	8.0	8.7		n/a		

Proportion of patients with unplanned critical care admission from the ward within 7 days of surgery (a low value is preferable)						
Denominator	Hospital value (%)	National median (%)		Overall performance		
187	3.9	3.3		n/a		

edian length of stay following surgery in patients surviving to hospital discharge (days)						
Number of patients	Hospital value (days)	National median (days)		Overall performance		
187	10.2	11.0		n/a		

Risk-adjusted mortality	k-adjusted mortality within 30 days of surgery for Year 1 and 2 (a low value is preferable)						
	Hospital value (%)	National mean (%)				Overall performance	
	12.9	11.4		_			