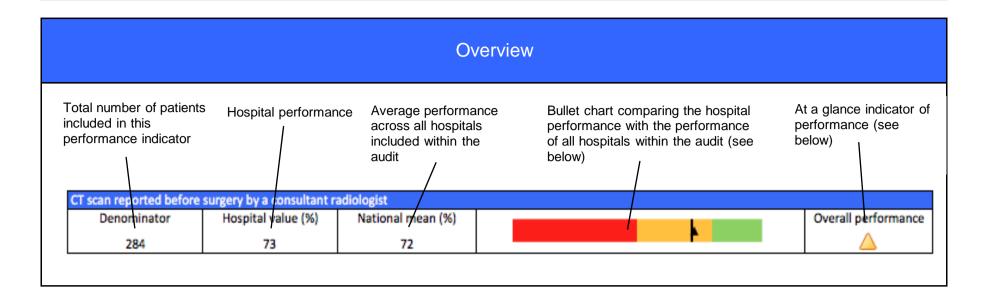
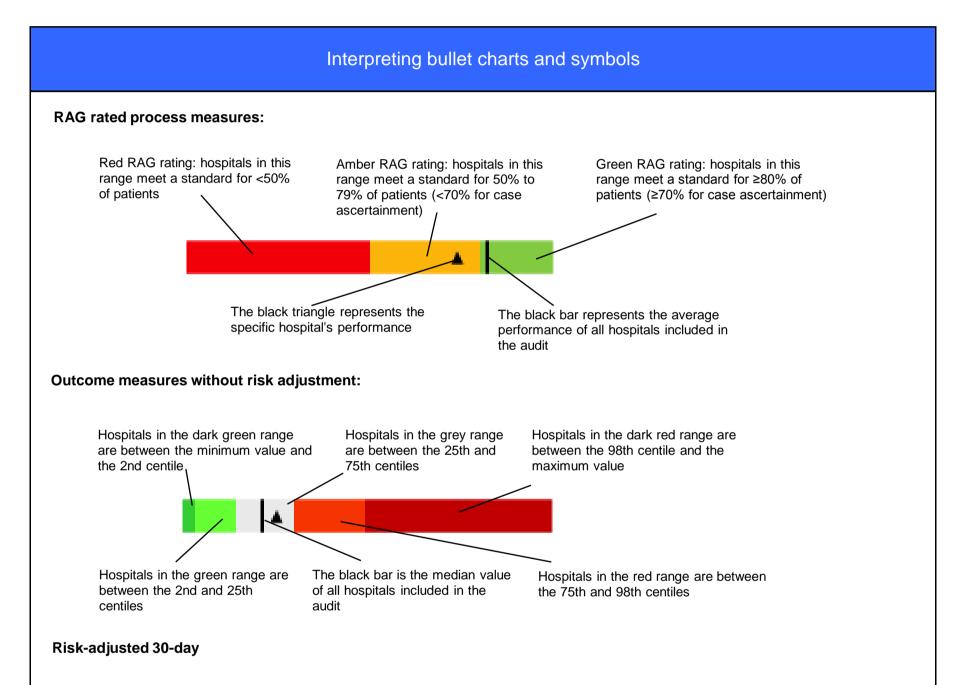
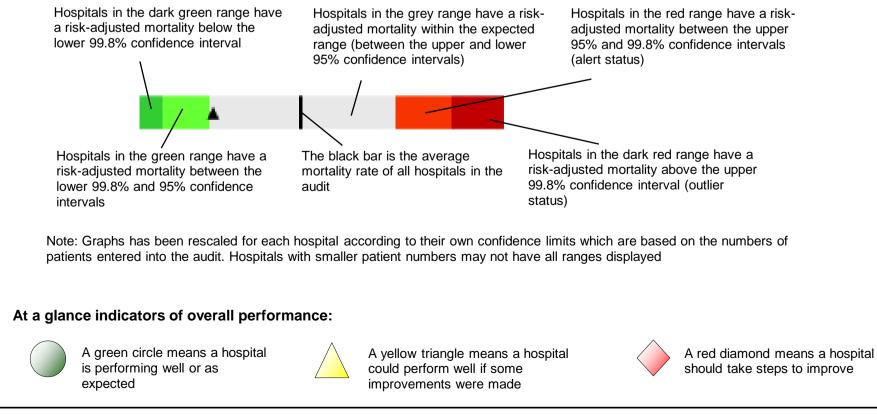
National Emergency Laparotomy Audit - Hospital Performance Indicators







Harefield Hospital

1 December 2014 - 30 November 2015

Number of patients for this hospital included in the Second Patient Report of the National Emergency Laparotomy Audit: 2

Case ascertainment (Overall performance labled as n/a may indicate unavailable data, or uncertainty over data accuracy)					
	Hospital value (%)	National mean (%)		Overall performance	
	40	70		n/a	

CT scan reported before	CT scan reported before surgery by a consultant radiologist						
Denominator	Hospital value (%)	National mean (%)		Overall performance			
n/a	50	72		\bigtriangleup			

Risk of death documented before surgery						
Denominator	Hospital value (%)	National mean (%)		Overall performance		
2	50	64		\bigtriangleup		

P	Arrival in theatre within a timescale appropriate for urgency					
	Denominator	Hospital value (%)	National mean (%)		Overall performance	
	2	100	82			

Preoperative review by a consultant surgeon and anaesthetist when the risk of death ≥5%						
Denominator	Hospital value (%)	National mean (%)		Overall performance		
2	100	57				

Consultant surgeon and	Consultant surgeon and anaesthetist present in theatre when the risk of death ≥5%					
Denominator	Hospital value (%)	National mean (%)		Overall performance		
2	100	74				

Consultant surgeon present in theatre when the risk of death ≥5%						
Denominator	Hospital value (%)	National mean (%)		Overall performance		
2	100	89				

Consultant anaesthetist present in theatre when the risk of death ≥5%					
Denominator	Hospital value (%)	National mean (%)		Overall performance	
2	100	82			

Admitted to critical care following surgery when the risk of death >10%					
	Denominator	Hospital value (%)	National mean (%)		Overall performance
	2	100	85		

Assessment by elderly medicine specialist in patients aged 70 years and over					
	Denominator	Hospital value (%)	National mean (%)		Overall performance
	2	0	10		\diamond

Proportion of patients having an unplanned return to theatre after emergency laparotomy (a low value is preferable)						
Denominator	Hospital value (%)	National median (%)		Overall performance		
2	n/a	8.7		n/a		

Proportion of patients with unplanned critical care admission from the ward within 7 days of surgery (a low value is preferable)					
Denominator	Hospital value (%)	National median (%)		Overall performance	
2	n/a	3.3		n/a	

ledian length of stay following surgery in patients surviving to hospital discharge (days)					
Number of patients	Hospital value (days)	National median (days)		Overall performance	
2	n/a	11.0		n/a	

Risk-adjusted mortality	Risk-adjusted mortality within 30 days of surgery for Year 1 and 2 (a low value is preferable)						
	Hospital value (%)	National mean (%)		Overall performance			
	n/a	11.4		n/a			